

The Spare Tire Palmetto H's of South Carolina




PO Box 8717 Columbia, South Carolina 29202

Model A Ford Club of America Chapter Model A Restorers Club Region

Model A Ford Foundation, Inc.
Website: www.palmettoas.net
Facebook: Palmetto A's of SC



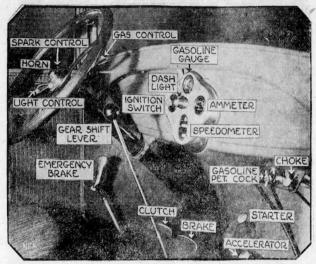
FIRST PICTURES OF NEW FORD AUTOMOBILE!




Here are the pictures the country has been waiting for—the official photos of the new Ford models, released by the Ford Motor company, there is a view of the new Tudor sedam. A short inspection reveals r adical differences between the new model and the old "lizzle."

Note how the hood and radiator lines have been changed so that the Ford now rescrables a "baby Lincoln." Note also the four-wheel trakes and bumpers which are standard equipment. See how the lines of the windows and doors have been changed to give an appearance of courses.

The wheels in this model are not wire wheels; the spokes are in reality thin steel tubes, said to give added strength. Standard g hift is a feature of the new model. The gas tank is under the cowl; see the can in front of the windshield.




This picture of the wheel, dash board and instruments of the new Ford shows how radically the new model differs from the old. Note the horn and light control on the center of the wheel, with spark and gas control below the hand gear shift lever, will foot throttle and starter on the floor; the gaso-line gauge, dash light, ammeter and speedometer grouped together on the dash; choke and gasoline netgods at the right and the selected and the repeated system.



In this efficient picture, just released by the Ford M in call and the new Ford tearing ear-



This official picture shows the new Ford coupe. Study this picture and then compare it with the old model coupe and see how the lines have changed.



This is the sport Readster-another of the new models that incorporates in its lines the "snap" that Fords formerly lacked. The arrow calls aften ien to the place where the gasoline tank is to be officed. The faml is just back of the dash.

Courtesy of MAFCA



"A" Note from the President...

First of all, I would like to express my disappointment at not being able to attend either of our April events. Both medical and personal obligations prevented Twila and me from enjoying the tours. We really hated to miss the tour to Buffalo, SC that included a tour of the Rose Hill Plantation and lunch at Midway BBQ. Thanks again to Tom Mack for planning this trip for our club. Hopefully, we can do a repeat trip to that area again in the future. For May, we have been invited by the Low Country A's to join them, on May 13th (2nd Saturday) along with other area clubs to visit the Edisto Memorial Gardens in Orangeburg, SC. We'll have lunch together at Antley's **BBQ** also in Orangeburg. The following are some facts provided by a member of the Low Country A's. While at the Memorial Gardens viewing over 100 acres of roses, take a walk down to the Edisto River and look at the 1941 water wheel. This water wheel provided water to the gardens. It still turns to the gentle flow of the Edisto River. Today they use electric water pumps to provide water. This park is dedicated to all veterans who lost their lives defending this great nation.

I hope we have a great turnout to enjoy fun and fellowship with other clubs for this May tour. **See our club's** meeting place and time for this event on this same page.

Let's keep those on our prayer list in our thoughts. We hope to see them rejoin us soon! Remember as always, if your "A" is in the "repair or restore shop," you can still be part of the fellowship in your "modern." So, let's dust'um off, gas'em up, and let's go "Model A'ing!

John Cockerill





Board of Directors

President* - John Cockerill (803)446-3837

Vice President* - Happy Begg (803)622-0048

Secretary* - Debbie Areheart (803)960-6497

Treasurer* - Dick Fraser (803)622-7582

Newsletter Editor* - Twila Cockerill (803)446-5803

Membership Director - Cheryl Austin (803)351-5687

Past President - Happy Begg (803)622-0048

National Director* - Wayne and Debbie Areheart (803)960-0927

Members At Large -Bruce Edge (803)206-4207

Dan Ward - (864)415-5496

*Denotes Officer of the Club

Committee Chairs

Tour Director - Cheryl and Danny Austin (803)351-5687
Technical Director Wayne Archeart (803)960-0927
Librarian - Davin Smith (803)822-4141
Sunshine - We need a volunteer!
Palmetto A's Annual Picnic - Committee
Swap Meet - Committee
Christmas Party - Committee
Fundraising - Dick Fraser
Community Outreach - John Begg
Webmaster - Happy Begg
Website: www.palmettoas.net



13 May 2023 Palmetto A's Tour to Edisto Memorial Gardens in Orangeburg Hosted by Lowcountry A's


We will be meeting several other Model A Clubs at 10:00 to tour the gardens with lunch at Antley's BBQ. The Palmetto A's will meet at the IGA in Gaston and depart promptly at 9 am.

IGA

185 Main St N (Hwy 321), Gaston
Edisto Memorial Gardens

200 Riverside Dr SW, Orangeburg
Antley's BBQ

1370 Sims St, Orangeburg



Down the Road

Is there a destination to which you would like to drive your Model A? Is there a lunch spot to which you would like to drive your Model A? Call or email Cheryl and Danny Austin at 803-351-5687, daustinoo2@sc.rr.com. They are looking for your ideas and input!



May 13 – Meeting with Low Country A's and other Clubs at Edisto Memorial Gardens in Orangeburg. Lunch at Antley's BBQ Buffet

June 16 - 17 – (Set up on the 15th) Annual Swap Meet at Smith & Jones.

July 15 TBA

August 19 TBA

September 16 TBA

October 21 TBA

PLEASE NOTE: DATES AND PLACES ARE SUBJECT TO CHANGE!

Other Events of Interest

2023

June 3 - Shade Tree A's 50th Anniversary Celebration. Contact Jim McPherson at 706-564-0120 for details.

July 16-21 - MAFCA National Tour "Backroads to the Classics" in Indiana/ Michigan hosted by Southeastern Tour Group

July 30-August 4 - MARC National Meet in West Chester Township OH

September 7 - 9 - Charlotte Auto Fair

September 15-16 - 12th Annual Model A Days at the MAFFI Museum in Hickory Corners MI

September 16 - International Model A Day

October 2 - 6 - Hershey Swap Meet and Car Show











May Birthdays Davin Smith - 9th Bruce Edge - 17th Harold Jones - 17th Sandra Long _ 17th Chuck Lyons - 27th Wyman Toole - 30th Anniversaries Tom & Sherry Mack - 3rd Jerry & Tina Boatwright - 16th Byron & Corie Johnson - 17th Jerry & Sharon Hill - 26th

Let's all eat a chocolate chip cookie!



Treasurer's Report, April, 2023

We continue to maintain a balance in line with the club budget as set and approved by the Board of Directors. All bills and receipts are processed promptly. The checkbook is balanced monthly with no discrepancies. The club account balance is reported at each General Membership meeting.

Dick Fraser, Treasurer

Sunshine Report

Please keep the following folks in your thoughts and prayers: John Cockerill, Mack & Mary Day, Wes Porterfield and Pat Robbs.

Remember: call, write or send a card to someone who needs encouragement. We are "FAMILY" and it helps to be thought of and prayed about.

If you have any Sunshine concerns, please call or email the newsletter editor to add the name to our Sunshine Report.

Armed Forces

Day

May 20th 2023







The Alternator


by Tom Endy 2022

The automotive alternator came into being in the early 1960's, before that automobile electric power was produced by a generator. The early generators used on the Model A Ford did not have a regulator, the output was at a fixed constant rate that could be initially adjusted. In the old days people traveling across country during the day would turn on their headlights to absorb the excessive current so as not to overcharge the battery. The later generators had a regulator that mounted on the firewall and with a series of magnetic relays regulated the output of the generator so it would not overcharge the battery.

The alternator was developed after the automotive industry had changed from 6-volts to 12-volts, therefore all alternators were originally a 12-volt device and were a negative ground. Alternators produce AC power instead of DC power and require a rectifier circuit to convert the output power to DC. Along with the rectifier circuit there is a regulator circuit that is built into the alternator. Most Model A suppliers today provide alternators that are 12-volt negative ground and a 6-volt positive ground alternator to accommodate Model A's with an original 6-volt electrical system.

Many people in the Model A kingdom have an aversion to an alternator. The argument is they do not look authentic. I don't understand this thinking, the alternator on my Model A is under the hood and nobody ever sees it. An alternator was always one of the first thing I installed on any Model A I acquired.

The alternator regulator circuit is always monitoring the battery and if it requires charging it sends current to charge it. When the battery is fully charged the regulator stops sending current. The ammeter in a Model A



will tell you if the battery is being charged by the alternator. When the car is started up power stored in the battery is depleted by the starter turning the engine over. For the first few miles the ammeter will show an amount of current flowing to the battery to charge it back up. When the battery reaches full charge the alternator stops sending current to the battery and the ammeter needle returns to zero and remains there. If you turn on some electrical device, such as the headlights, the regulator circuit senses it and sends additional current to the headlights. You may see an initial flicker of the ammeter needle, but it will remain on zero because the battery does not require charging.

If the ammeter needle does not return to zero after a few miles there could be several reasons. 1. The battery may be reaching the end of its serviceable life and not able to achieve a full charge. 2. The battery may be low on water. 3. There may be a corroded battery connection. The connection of the ground strap to the frame is the most notorious. It is out of sight and out of mind. It should be periodically thoroughly cleaned.

There is one negative aspect to using an alternator on a Model A. The design of Henry's electrical system is such that the alternator is always connected to the battery. The alternator contains six diodes that make up the rectifier circuit. The property of a diode allows current to flow in one direction, but not in the other. However the "other" allows a little current to sneak past and it you don't drive the car often the sneak can slowly deplete the battery. After a few weeks you could easily find the battery dead, and batteries that sit around less than fully charged don't last as long as those fully charged. It is prudent with any Model A to remove the fuse on the top of the starter when finished driving the car for the day. This way the electrical circuit, including the alternator, is disconnected from the battery. It will also prevent an electrical fire caused by a short circuit in the wiring that the fuse will not protect if the flow of current is below the rated value of the fuse.

Santa Anita A's Member, Tom Endy; Editor of the Victoria Association Newsletter (The Bustle) for the past 20 years, has created the 20+ years of the work. Some of the articles and documents have been featured in the MAFCA Restorer Magazine, other club's websites, and some are not published anywhere but here: santaanitaas.org/tom-endys-tech-articles/. Enjoy, utilize, and learn!

Model A Ford Technical Questions

Paul Shinn has gathered a group to help answer your technical questions about Model A's. The group includes MAFCA's current tech director and several past tech directors. You can email your questions and concerns to: ModelATechQuestions@gmail.com

Who knows, you may even see your question answered in *The Restorer!*

NEED HELP WITH YOUR MODEL A?

IS YOUR PROBLEM SOMETHING THAT
COULD BE ADDRESSED BY THE CLUB
"TECH TEAM?" WAYNE AREHEART
AND THE "TECH TEAM" ARE LOOKING
FOR SMALL JOBS THAT WOULD PROVIDE A "LEARNING" TECH SITUATION
FOR THE CLUB. FOR MORE INFORMATION, PLEASE CONTACT WAYNE at

dareheart@sc.rr.com or JOHN COCKERILL AT johntwilac@yahoo.com.

This is a test of your attention to detail.


If you click on the word "REMEMBER" on the front page, you will be rewarded!

Sheer Hats for Sheer Frocks

By Patti Jones (Taken from Style Sources, April 21, 1930)

When wearing a daytime lace, georgette or any sheer type of fabric dress, a hat is an essential part of the ensemble. When selecting a hat for these types of dresses, you need to find a hat that gives a "sheer" appearance to match the texture of the main apparel. Notice the style of dresses that are shown with these hats. Any of the hats would be appropriate for this type of dress.

- (A) This hat is described as "formal". It is made with black bakou (a form of straw weave) with black lace insets through the crown side and around the brim edge.
- (B) This cloche is made with lavender hair lace and has a matching organdy facing. It is trimmed at the crown in silk ribbon and a faille flower with silver edges.
- (C) This hat has a longer side brim and sits further back on the forehead. It is made of sheer pink linen hemp with matching ostrich brush stuck up at the side.
- (D) This natural hair lace afternoon hat is trimmed in a turquoise pasted feather band tied in a bow at the back of the crown.



(E) This very unusual 'evening' hat came from Paris. It consists of the sheerest black hair lace dotted in chenille and trimmed in black velvet ribbon. You can tell from this example how far ahead in styles the French were.

Courtesy of MAFCA

Breakfast Cheese Danish

Ingredients:

- 2 cans ready to use refrigerated crescent rolls
- 2 8-ounce packages cream cheese
- 1 cup sugar
- 1 teaspoon vanilla extract
- 1 egg
- 1 egg white

Glaze:

1/2 cup powdered sugar2 tablespoons milk1/2 teaspoon vanilla extract

Directions:


Preheat oven to 350° degrees and grease a 13X9-inch baking pan. Lay a pack of crescent rolls in the pan and pinch the openings together. Beat the cream cheese, sugar, vanilla, and egg together until smooth. Spread the mixture over the crescent rolls evenly and then lay the second pack of crescent rolls on top of the cheese mixture and brush with egg white. Bake for 35-45 minutes until the top is golden brown. Top with glaze after cooling for 20 minutes.

Cook's Corner.....



The Spare Tire

Due date for submissions for the June 2023 issue is May 20th



https://www.maffi.org/WSContent/
Download/membershipapp2022.pdf





A World Magazine

A MAFCA Publication

Have you downloaded the most recent edition of A World Magazine? Click on the link, download the magazine and print! This is a great magazine with fun for all ages!

http://www.mafca.com/downloads/Youth/A-World.pdf

The Palmetto A's is a not for profit organization with chapter affiliations with MAFCA and MARC. The organization is dedicated to the preservation and the restoration of the Model A Ford automobile and supports membership in the national organizations dedicated to the same purpose. Palmetto A's is one of the oldest Model A Clubs in the nation, having been active for over 61 years. Monthly meetings are generally held the third Saturday of the month, time and location announced in *The Spare Tire*, the club's monthly newsletter. Palmetto A's membership dues are \$25 per year.

Members are encouraged to join the following national clubs:

Model A Ford Club of America.
Annual dues are \$50 and include a subscription to *The Restorer Magazine* from MAFCA, 250 South Cypress St., La Habra, CA 90631 and Model 'A' Restorers Club
Annual dues are \$50 and include a subscription to the *Model 'A' News Magazine* from MARC, 6721 Merriman Road, Garden City, MI 48135

Benefits of National Club Memberships

Membership in MAFCA includes the following:

A one year subscription to The Restorer, our award- winning bi-monthly magazine including free classified ads.

The right to register and participate in all National and Regional MAFCA meets

Voting privileges in National elections of officers and by-laws revisions

Free classified advertising on the MAFCA web site and posting of photo of your car in the Photo Album section


Technical advice to help restore your Model A and keep it in top shape

National MARC Membership Includes:

Six issues each calendar year of our award- winning, international, bi-monthly Model 'A' News magazine.

Includes detailed technical and Era fashion articles, Model A historical articles, coverage of National Meets and Region News, classified ads, and vendor ads - a great source of information for parts and services.

From 64 to 72 pages each issue. Excellent quality coated paper with color, and black and white photography.



Pinestraw Brothers Lexington, SC

Gary Areheart 803.606.9250

Wayne Areheart 803.960.0927

dareheart@sc.rr.com







The Henhouse Ministry

A Non-Profit Christian Organization

Open Wednesdays 9am-3pm

PO Box 203 1556 Whetstone Rd. Hwy #3 Swansea, SC 29160

thehenhouseministry@gmail.com








C. R. Pardee

1101 Miller Ave. Columbia, SC 29203 (803) 779-2269 PO Box 3133 Columbia, SC 29230 Fax (803) 765-1558







The Palmetto A's Model A Club, of MAFCA and MARC does not endorse or in any way approve or disapprove the use of any person or enterprise that advertises in *The Spare Tire* newsletter.